## Calibration bath Model CTB9400, heating bath Model CTB9500, heating and cooling bath

WIKA data sheet CT 46.20

## **Applications**

- Calibration in laboratories and in control and instrumentation workshops
- Calibration of short temperature probes, particularly in the pharmaceutical and food industries
- Simultaneous calibration of several sensors

## **Special features**

- Controller with 5.7" colour touchscreen and menu navigation in 11 languages
- 2 x USB (host, device), Ethernet and RS-232 interface
- High-accuracy, reliable temperature control
- 5-point calibration for control sensors (optional)



#### Calibration bath model CTB9500

## **Description**

#### Calibration in baths

WIKA calibration baths are an ideal temperature source for the calibration of temperature probes, both in the workshop and the laboratory.

For calibration, the test items and the standard thermometer are brought to the same temperature within the bath. As soon as a stable temperature has been reached, the test items are read, or their output signals measured, and compared with the standard thermometer.

In order to achieve a small measurement uncertainty within this comparison, a temperature control unit is needed which guarantees a homogeneous temperature distribution and a constant temperature over time within the calibration range. These requirements are fulfilled by these baths.

Along with the bath, the bath fluid also plays a significant role. To ensure homogeneous temperature distribution, the selected fluid should have a high thermal conductivity and low viscosity. Moreover, the fluid should be inert, have a low vapour pressure, should not decompose chemically, not

burn, and should maintain its properties over a wide temperature range.

In practice, silicone oils have proven themselves here.

#### Temperature ranges from -45 ... +300 °C

The calibration baths are available in two different versions:

- Model CTB9400 for 28 ... 300 °C
- Model CTB9500 for -45 ... +200 °C

The instruments are typically used in calibration laboratories and in control and instrumentation workshops for the calibration of thermometers.

#### Easy to use

The calibration baths feature a temperature-controlled tank with a usable depth of 200 mm. The maximum immersion depth for the test items of 200 mm reduces heat dissipation errors, resulting in smaller measurement uncertainties.



# **Specifications**

	Model CTB9400	Model CTB9500	
Temperature range	28 300 °C	-45 +200 °C	
Stability	0.02 K		
Display resolution	0.1 °C, (0.01 °C only on exclusive version)		
Display units	°C/°F - selectable		
Voltage supply			
Power supply	AC 230 V, 50/60 Hz AC 400 V, 50 Hz, 3~ AC 208 V, 60 Hz, 2~	AC 230 V, 50/60 Hz AC 208 V 60 Hz, 2~	
Power consumption			
Current supply	max. 14 A		
Current supply with 3-phase supply	max. 11 A		
Fuse	16 A		
Fuses with 3-phase	3 x 16 A	3 x 16 A	
Heating power			
at 230 V AC	3,000 W		
Cooling power			
at 20 °C		800 W	
at 0 °C		800 W	
at -20 °C		500 W	
Communication			
Interface	USB, Ethernet, RS-232		
Selectable user languages	EN, DE, FR, IT, ES, RU, CN, PT, JP, CZ, PL		
Bad dimensions			
Minimum filling volume	11.5 litres	approx. 22 litres	
Bath opening, W x D	270 x 145 mm	280 x 280 mm	
Bath depth	200 mm	200 mm	
Dimensions, W x D x H	335 x 382 x 433 mm	420 x 565 x 719 mm	
Weight (empty)	22 kg	72 kg	

Accessories	Model CTB9400	Model CTB9500
<b>Silicone oil DC 200.05</b> -40 +130 °C, FP = 133 °C	Not recommended	From -40 +130 °C usable
<b>Silicone oil DC 200.10</b> -35 +160 °C, FP = 163 °C	Not recommended	From -35 +160 °C usable
<b>Silicone oil DC 200.20</b> 10 220 °C, FP = 232 °C	From 40 220 °C usable	From 10 200 °C usable
<b>Silicone oil DC 200.50</b> 25 250 °C, FP = 280 °C	From 40 250 °C usable	From 25 200 °C usable
Mounting fixtures	X	X
USB interface cable	X	X

CE conformity	
EMC directive	2004/108/EC, EN 61326 Emission (group 1, class A) and interference immunity (controlled electromagnetic environment)
Low voltage directive	2006/95/EC, EN 61010-1, EN 61010-2-010
Machinery directive	2006/42/EC, EN 378-2

Approvals and certificates, see website

## Differences in the firmware

Function	Standard	Exclusive
Temperature control		
Temperature control mode (Internal, Process)	X	•
Programmer	X	3 programmes with a maximum of 15 steps
Ramp function	X	linear
Controller parameter tuning	predefined 1)	TAC (True Adaptive Control)
Calibration programme for control sensor	1 point	5 point
(Internal, Process)  Monitoring (Level protection, Overtemperature protection <sup>2</sup> ))	•	•
Adjustable alarm limits	•	•
VPC (Variable Pressure Control) 3)	•	•
Venting program	•	•
Compressor automatic control	•	•
Set point limit	•	•
Display and Operation		
Temperature display	5.7" Colour touchscreen	5.7" Colour touchscreen
Display mode	graphic, numeric	graphic, numeric
Display resolution	0.1 °C	0.1 °C / 0.01 °C
Graphic display for temperature curves	Window	Window, full screen, scalable
Calendar, date, time	•	•
Languages: EN, DE, FR, IT, ES, RU, CN, PT, JP, CZ, PL	•	•
Temperature format, switchable (°C/°F)	•	•
Gesture control	•	•
Favourites menu	X	•
2nd set point	•	•
Connections		
Digital interface RS-232	•	•
USB interfaces (Host and Device)	•	•
Ethernet RJ45 interface	•	•
External control signal/ECS STANDBY 4)	•	•
Pt100 external sensor connection	•	•
Various		
Alarm signal optical/acoustic	•	•
Autostart (Mains failure automatic)	•	•
Plug-and-play	•	•
Technical glossary	•	•
Remote control via software	•	•
Saving/loading of temperature control programmes via USB	X	•

X = not available

present

<sup>1</sup> TAC function available as a 30-day evaluation version.
2 For temperature control devices with integrated overtemperature protection.
3 For temperature control devices with variable-speed pumps or external bypass.

# Calibration baths Models CTB9400 and CTB9500

#### **Functionality**

Through the integrated variable-speed pump, the speed, and with that the pressure of the thermal fluid, can be controlled and matched optimally to the given application.

With the assistance of the auto-tuning cascade controller, one can achieve optimal control results in the high and low approach control behaviour, as well as with set point changes and for exothermic reactions. The temperature control can be set to be either fully damped or with slight overshoot (faster).

#### Operation

With cutting-edge control technology and the most up-todate operating functions, the new generation of controllers offer numerous advantages in practise.

The extensive equipment list includes a brilliant 5.7" colour touchscreen (TFT), connections for USB and network, an integrated technical glossary and the support for a total of 11 languages (EN, DE, FR, IT, ES, RU, CN, PT, JP, CZ, PL).

To make daily tasks easier, the controller features a convenient user interface with easy-to-remember icons and colour-coded menu categories. Thanks to the favourites menu and the one-click user interface, all important information is always just a few pushes of a button away.



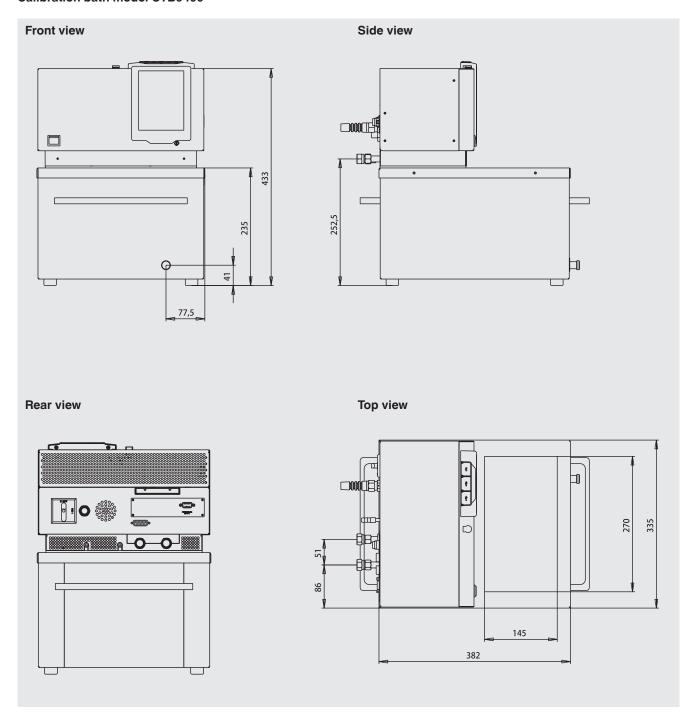
Calibration bath model CTB9400



Calibration bath model CTB9500

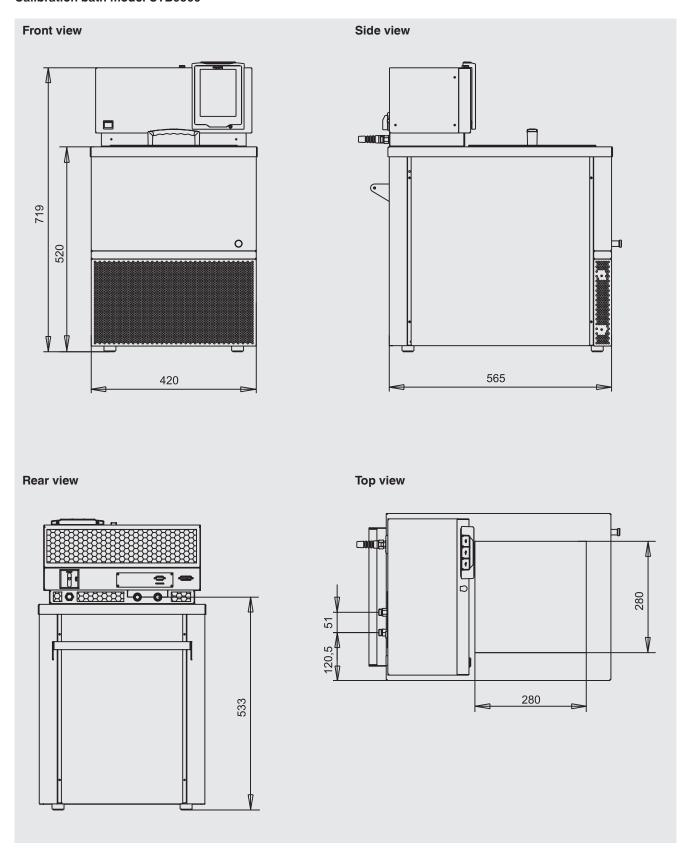
## **Dimensions in mm**

## Calibration bath model CTB9400



## **Dimensions in mm**

## Calibration bath model CTB9500




## Scope of delivery

- Calibration bath model CTB9400 or calibration bath model CTB9500
- Power cord
- Operating instructions

### **Accessories**

- Silicone oil in 10 litre plastic container
- Cover with mounting fixtures
- USB interface cable
- Touchpen
- Trolley for model CTB9500 calibration bath



Cover with mounting fixtures

## **Options**

- Cover with mounting fixtures
- CTB9400 power supply: AC 400 V, 50 Hz, 3~ or AC 208 V, 60 Hz, 2~
- CTB9500 power supply: AC 208 V, 60 Hz, 2~
- Power cord for Switzerland
- Power cord for UK
- Power cord for USA/Canada

## Ordering information

Model / Power supply / Firmware option / Mounting fixtures / Power cord / Additional order information

© 2013 WIKA Alexander Wiegand SE & Co. KG, all rights reserved.

The specifications given in this document represent the state of engineering at the time of publishing. We reserve the right to make modifications to the specifications and materials.

WIKA data sheet CT 46.20 · 06/2013

Page 7 of 7



63911 Klingenberg/Germany Tel. (+49) 9372/132-0 Fax (+49) 9372/132-406 E-mail info@wika.de www.wika.de